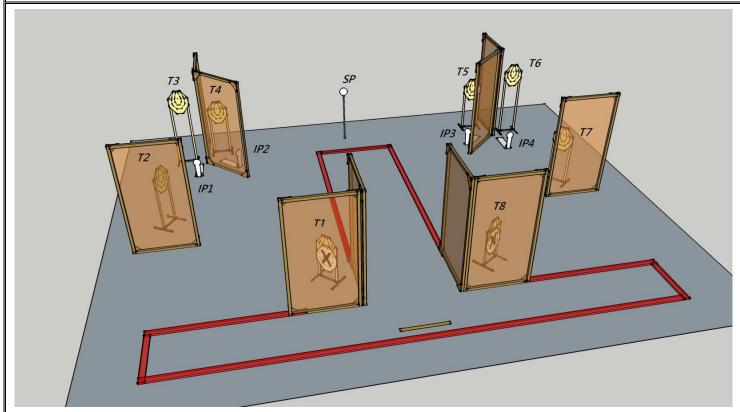




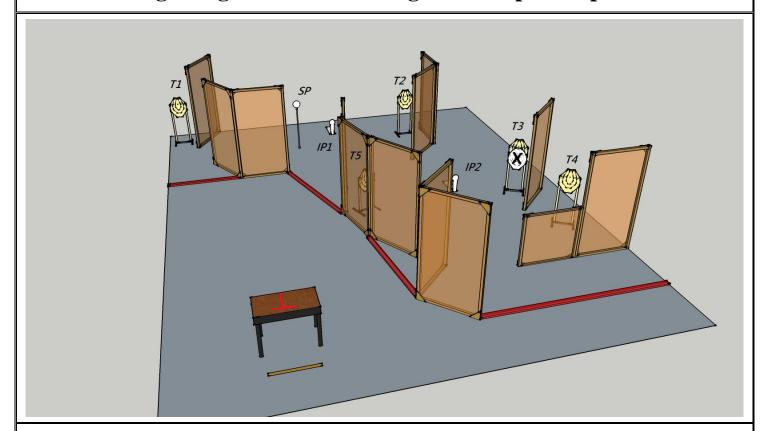


29th **April** – **1**st **May 2023**

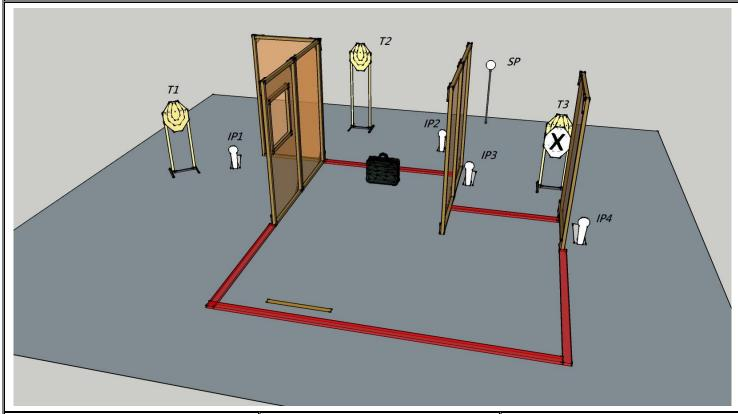
Stage Number	Type of Course	Number of Projectiles to be Scored	Location
1	Medium	20	HKASA
2	Short	12	HKASA
3	Short	10	HKCSA
4	Long	31	HKCSA
5	Medium	21	HKCSA
6	Short	12	HKCSA
7	Short	10	HKSHOOTERS
8	Long	32	HKSHOOTERS
9	Short	12	HKSHOOTERS
10	Short	11	HKSHOOTERS
11	Medium	21	HKSHOOTERS
12	Medium	22	HKSHOOTERS



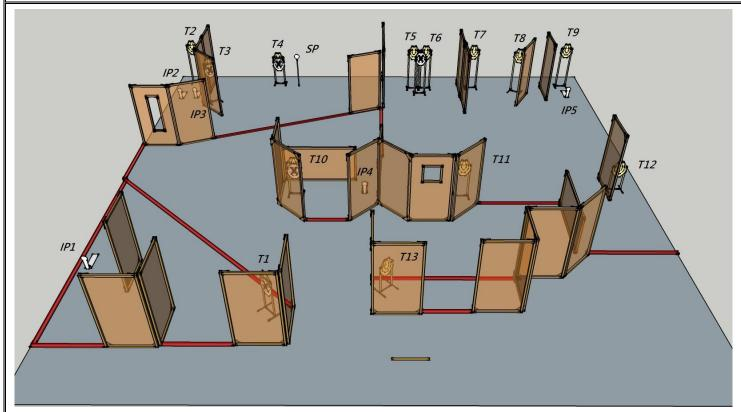
Stage No. & Location	Stage 1	HKASA	
Stage Designer	BAS		
Course Type	Medium		
Targets	IPSC Action Air Target: 8 IPSC Action Air Mini Popper: 4 No Shoot: 2		
N I CD : 41 A I C	Stop Plate: 1		
Number of Projectiles to be Scored	20 Projectiles		
Start Position:	Heels touching marks.		
Time Starts:	Audible		
Time Stops:	Stop Plate (SP)		
Procedure:	After start signal, engage all targets from within the designated area.		
Remarks:			



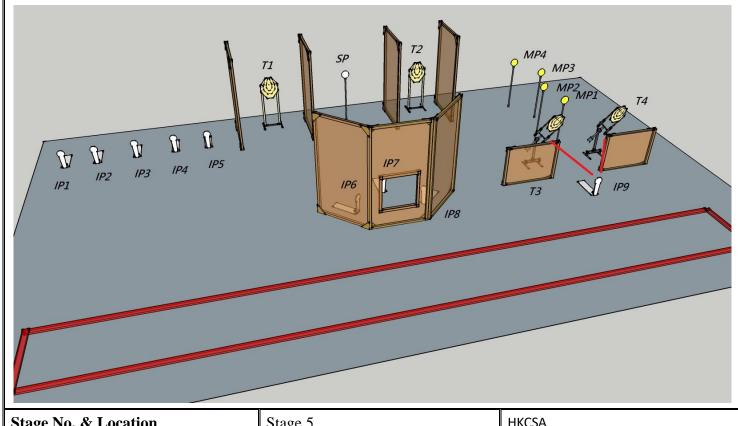
		,,	
Stage No. & Location	Stage 2 HKASA		
Stage Designer	HKSHOOTERS		
Course Type	Short		
Targets	IPSC Action Air Target: 5 IPSC Action Air Mini Popper: 2 No Shoot: 1 Stop Plate: 1		
Number of Projectiles to be Scored	12 Projectiles		
Handgun Ready Condition	Loaded and flat on the table.		
Start Position:	Heels touching marks, facing uprange.		
Time Starts:	Audible		
Time Stops: Stop Plate (SP)			
Procedure: After start signal, engage all targets from within the d		from within the designated area.	
Remarks:			



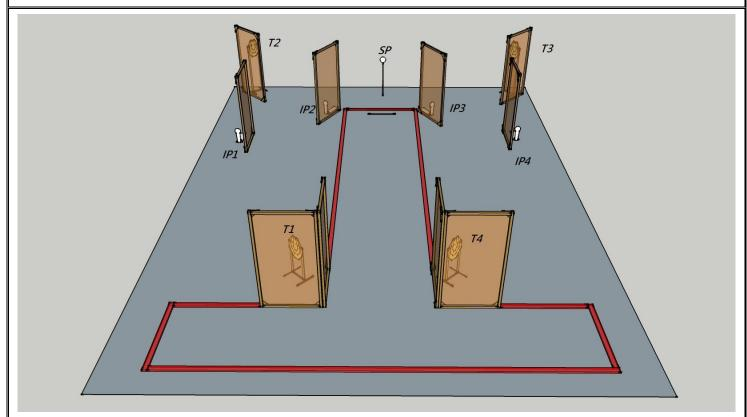
Stage No. & Location	Stage 3	HKCSA	
Stage Designer	BAS		
Course Type	Short		
	IPSC Action Air Target: 3		
Towasta	IPSC Action Air Mini Popper: 4		
Targets	No Shoot: 1		
	Stop Plate: 1		
Number of Projectiles to be Scored	10 Projectiles		
Start Position:	Heels touching marks.		
Time Starts:	Audible		
Time Stops:	Stop Plate (SP)		
Procedure:	After start signal, engage all targets from within the designated area with		
Frocedure:	strong hand only, while holding the bag with weak hand.		
Domonka	If competitor fails to hold the bag while engaging target(s), One (1)		
Remarks:	procedural penalty with be given per	shot(s) fired.	



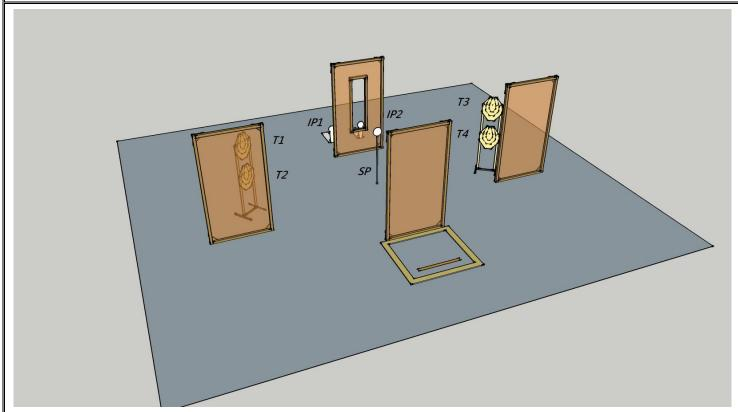
Stage No. & Location	Stage 4	HKCSA	
Stage Designer	HKSDU		
Course Type	Long		
	IPSC Action Air Target: 13		
Targets	IPSC Action Air Mini Popper: 5		
Targets	No Shoot: 5		
	Stop Plate: 1		
Number of Projectiles to be Scored	31 Projectiles		
Start Position:	Heels touching marks.		
Time Starts:	Audible		
Time Stops:	Stop Plate (SP)		
Procedure:	After start signal, engage all targets from within the designated area.		
Remarks:			



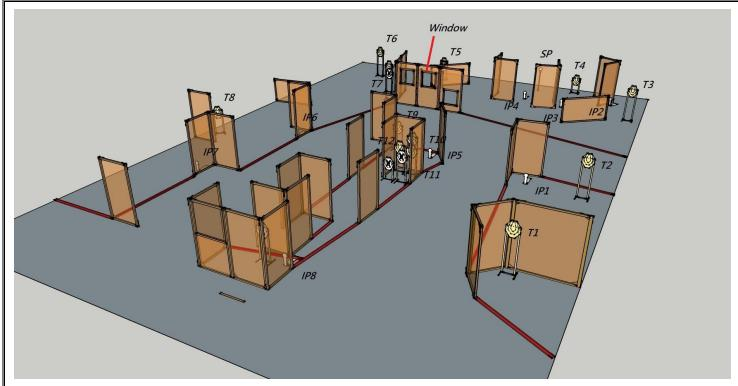
Stage No. & Location	Stage 5	HKCSA	
Stage Designer	Wi-Fire		
Course Type	Medium		
	IPSC Action Air Target: 4		
Torques	IPSC Action Air Mini Popper: 9		
Targets	IPSC Action Air Falling Plate: 4		
	Stop Plate: 1		
Number of Projectiles to be Scored	21 Projectiles		
Start Position:	Stand anywhere, heels touching rear fault line		
Time Starts:	Audible		
Time Stops:	Stop Plate (SP)		
Procedure:	After start signal, engage all targets from within the designated area.		
	Swing targets (T3 & T4) is activated by engaging the IPSC Action Air		
Remarks:	Mini Popper (IP9).		
	All swing targets will be visible at rest.		



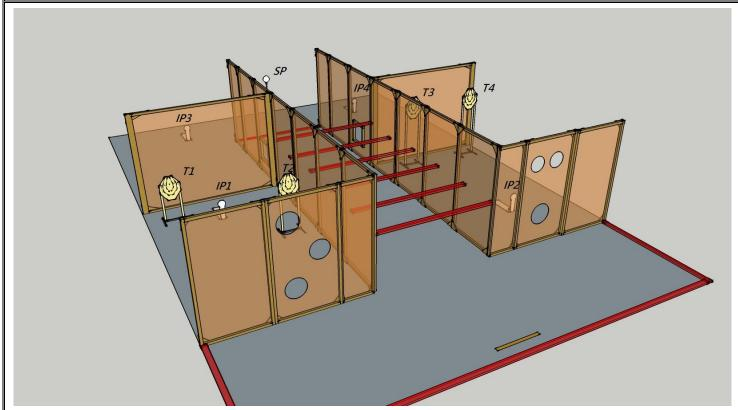
Stage No. & Location	Stage 6	HKCSA
Stage Designer	HKPS	
Course Type	Short	
	IPSC Action Air Target: 4	
Targets	IPSC Action Air Mini Popper: 4	
	Stop Plate: 1	
Number of Projectiles to be Scored	12 Projectiles	
Start Position:	Toes touching marks.	
Time Starts:	Audible	
Time Stops:	Stop Plate (SP)	
Procedure:	After start signal, engage all targets from within the designated area.	
Remarks:		



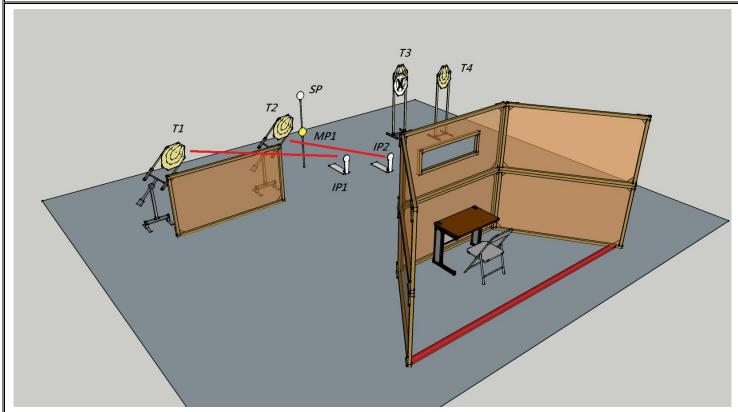
Stage No. & Location	Stage 7	HKSHOOTERS	
Stage Designer	TAC		
Course Type	Short		
	IPSC Action Air Target: 4		
Targets	IPSC Action Air Mini Popper: 2		
	Stop Plate: 1		
Number of Projectiles to be Scored	10 Projectiles		
Start Position:	Heels touching marks.		
Time Starts:	Audible		
Time Stops:	Stop Plate (SP)		
Procedure:	After start signal, engage all targets from within the designated area.		
Remarks:			



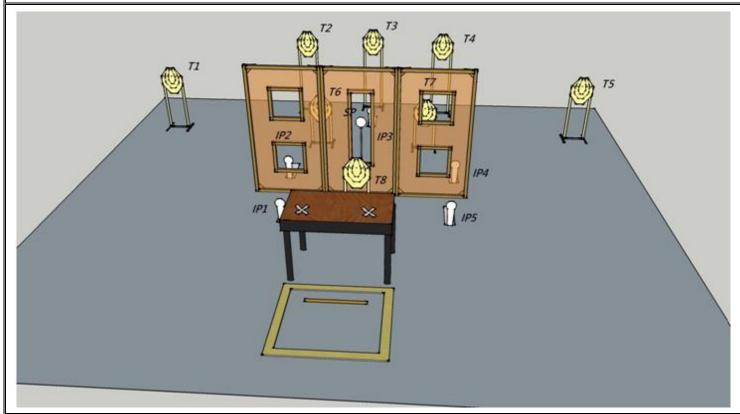
tage No. & Location	Stage 8	HKSHOOTERS
Stage Designer	HKASA	
Course Type	Long	
Targets	IPSC Action Air Target: 12 IPSC Action Air Mini Popper: 8 No Shoot: 5 Stop Plate: 1	
Number of Projectiles to be Scored	32 Projectiles	
Start Position:	Heels touching marks.	
Time Starts:	Audible	
Time Stops:	Stop Plate (SP)	
Procedure:	After start signal, engage all targets from within the designated area.	
Remarks:	Window must be opened by weak hand.	



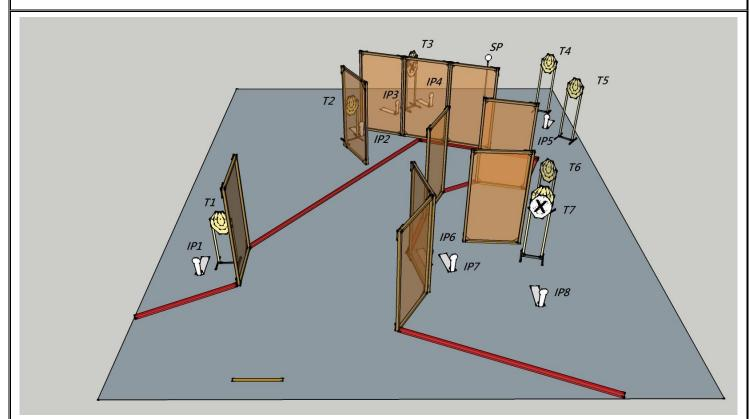
	i e	ir
Stage No. & Location	Stage 9	HKSHOOTERS
Stage Designer	Dragon Walker	
Course Type	Short	
	IPSC Action Air Target: 4	
Targets	IPSC Action Air Mini Popper: 4	
	Stop Plate: 1	
Number of Projectiles to be Scored	red 12 Projectiles	
Start Position: Heels touching marks.		
Time Starts:	Audible	
Time Stops:	Stop Plate (SP)	
Procedure:	After start signal, engage all targets from within the designated area.	
	If competitor who disturbs one or more pieces of the overhead material,	
Remarks:	One (1) procedural penalty will rece	ive for each piece of overhead
	material which falls.	



Stage No. & Location	Stage 10	HKSHOOTERS	
	<u> </u>	TIKSHOOTEKS	
Stage Designer	Shooters Association		
Course Type	Short		
	IPSC Action Air Target: 4		
	IPSC Action Air Mini Popper: 2		
Targets	IPSC Action Air Falling Plate: 1		
	No Shoot: 1		
	Stop Plate: 1		
Number of Projectiles to be Scored	11 Projectiles		
Handgun Ready Condition	Chamber empty, magazine inserted and flat on the table.		
Start Position:	Seated on chair.		
Time Starts:	Audible		
Time Stops:	Stop Plate (SP)		
Procedure:	Procedure: After start signal, engage all targets from within the designated		
	Swing target (T1) is activated by eng	gaging the IPSC Action Air Mini	
	Popper (IP1).		
Remarks:	Swing target (T2) is activated by engaging the IPSC Action Air Mini		
	Popper (IP2).		
	All swing targets will be visible at rest.		



Stage No. & Location	Stage 11	HKSHOOTERS
Stage Designer	TAC	
Course Type	Medium	
	IPSC Action Air Target: 8	
Targets	IPSC Action Air Mini Popper: 5	
	Stop Plate: 1	
Number of Projectiles to be Scored	21 Projectiles	
Handgun Ready Condition	Chamber and Magwell empty.	
Start Position:	Toes touching marks. Both hands on table marks.	
Time Starts:	Audible	
Time Stops:	Stop Plate (SP)	
Procedure:	After start signal, engage all targets from within the designated area.	
Remarks:		



Stage No. & Location	Stage 12	HKSHOOTERS
Stage Designer	Double Tap	
Course Type	Medium	
Targets	IPSC Action Air Target: 7	
	IPSC Action Air Mini Popper: 8	
	No Shoot: 2	
	Stop Plate: 1	
Number of Projectiles to be Scored	22 Projectiles	
Handgun Ready Condition	Chamber empty, magazine inserted.	
Start Position:	Heels touching marks.	
Time Starts:	Audible	
Time Stops:	Stop Plate (SP)	
Procedure:	After start signal, engage all targets from within the designated area.	
Remarks:		